



Mark Monin
ISDOC President
El Toro Water District



I blédge allegiance to the flag of the United States of America, and to the republic for which it stands, one nation under God, indivisible, with liberty and justice for all

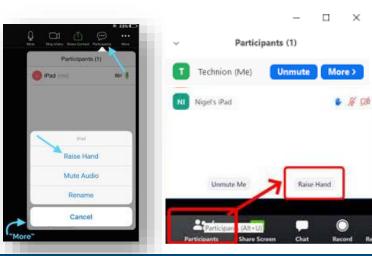
ISDOC Quarterly "Luncheon" - April 29, 2021



Thank you for joining today's meeting. Participants will be muted.

To be called on to speak:


- Please raise your hand
- Use the chat box (to text the host)
- Press *9 to raise hand on phone





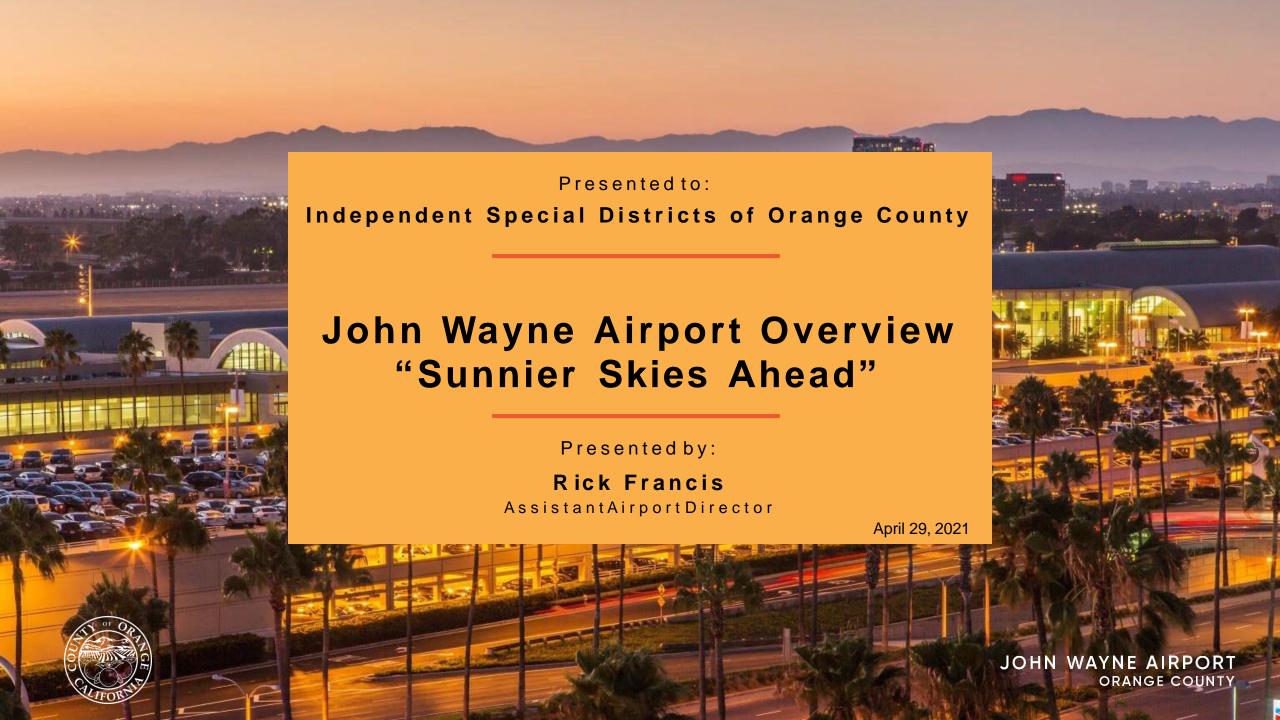
Program Speaker

JOHN WAYNE AIRPORT






Rick Francis
Assistant Airport Director for
John Wayne Airport



Airport Overview

- Owned & operated by the County of Orange
- 503 acres
- Bordered by Costa Mesa, Irvine & Newport Beach
- Thomas F. Riley Terminal
 - 20 gates (loading bridge)
 - 2 commuter terminals
- Two runways
 - 5,700 feet (commercial aviation)
 - 2,887 feet (general aviation)



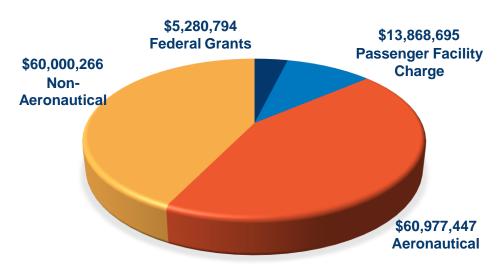
Financial Structure

- JWA operates as an "Enterprise Fund"
- The Airport is entirely self-supporting
- JWA receives NO general fund / tax revenues
- Annual budget is proposed and considered as part of the County's regular budget cycle
- Federal law mandates that airport revenues can be used only for airport purposes

Budget & Finance (FY 19/20)

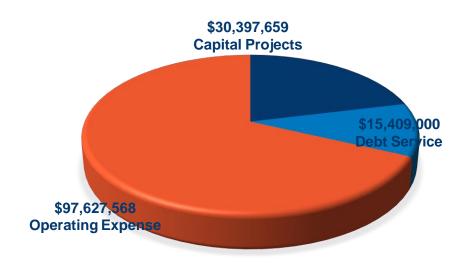
Revenue

- ✓ Aeronautical
- ✓ Non-Aeronautical
- ✓ Federal Grants
- ✓ Passenger Facility Charge (PFC)



Expenses

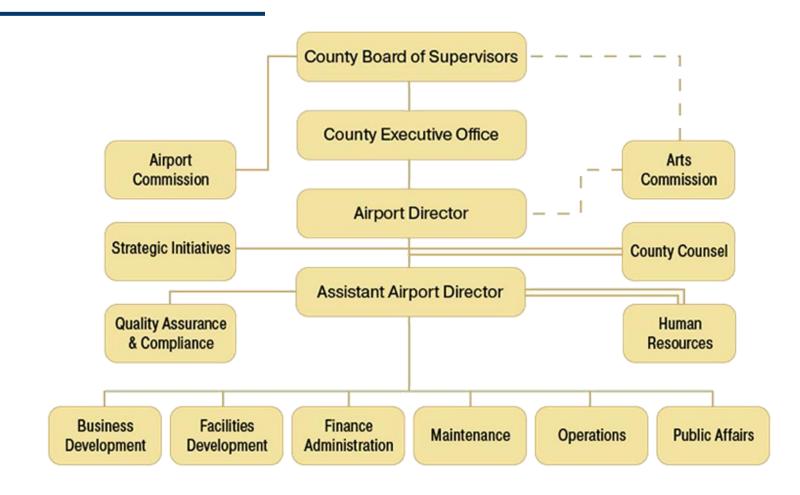
- ✓ Capital Projects
- ✓ Debt Service
- ✓ Operating Expense¹



Financial Impacts of COVID-19

- In April 2020, passenger counts down by as much as 97.5% compared to April 2019
- Revenue shortfall for FY 19/20 \$25M; project another \$45M for FY 20/21
 - · Implemented budget cuts
- Worked with our tenants to help weather the downturn
 - Accessing limited reserves allowed JWA to offer 7 months rent deferral (March Sept 2020) to airlines, rental car, and terminal concessions
 - Repayment extended through June 2021
 - Worked with concessionaires to adjust hours
- Grant fund eligibility for payroll, General Airport Revenue Bond debt payments, Aircraft Rescue Firefighters, Airport security costs, other Airport related operating expenses
 - CARES grant eligible to claim up to \$44.9M in documented expenses
 - Coronavirus Response and Relief Supplemental Appropriations Act (CRRSAA) \$11M (\$9.9M Airport and \$1.1M Concession relief)
 - American Rescue Plan (ARP) Amount TBD

Organizational Structure



Service Partners & Providers

Service Partners

- Orange County Fire Authority (Aircraft Rescue & Firefighting)
- Orange County Sheriff's Department (Airport Police Services)
- Federal Aviation Administration (FAA)
- Transportation Security Administration (TSA)
- US Customs and Border Protection (CBP)

Service Providers

- Airlines (Commercial & Commuter
- Terminal Concessions (Food & Beverage, News & Gifts, Specialty)
- Ground Transportation (Rental Car, Taxi, Ride-App, Shuttle, Valet, Parking)
- Fixed Base Operators (FBOs)
- Hangar Operators
- Aircraft Support (Fueling, Maintenance, Catering, etc.)

Regulatory Environment

Federal

- Federal Aviation Administration (FAA)
- Environmental Protection Agency (EPA)
- Department of Homeland Security (DHS)
 - Transportation Security Administration (TSA)
 - U.S. Customs and Border Protection (CBP)

State

- Department of Transportation Division of Aeronautics
- Air Resources Board
- Public Utilities Commission

Regional

- Southern California Association of Governments
- South Coast Air Quality Management District
- Regional Water Quality Control Board
- Mesa Water District

JWA Economic Impact

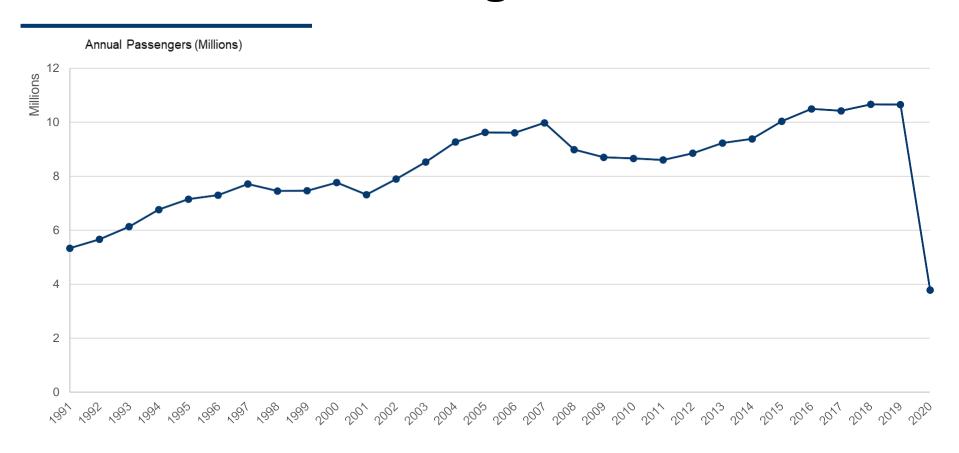
- Total Direct, indirect and induced impact: \$6B & 38,200 FTEs
- Total direct impact: \$2.8B and 19,500 FTEs
- Total earnings: \$1.7B
- Gross Domestic Product: \$3.3B
- Contributions to government: \$231M
- Total visitor spending by those arriving via JWA: \$1.8B (Domestic) and \$40.4M (International)

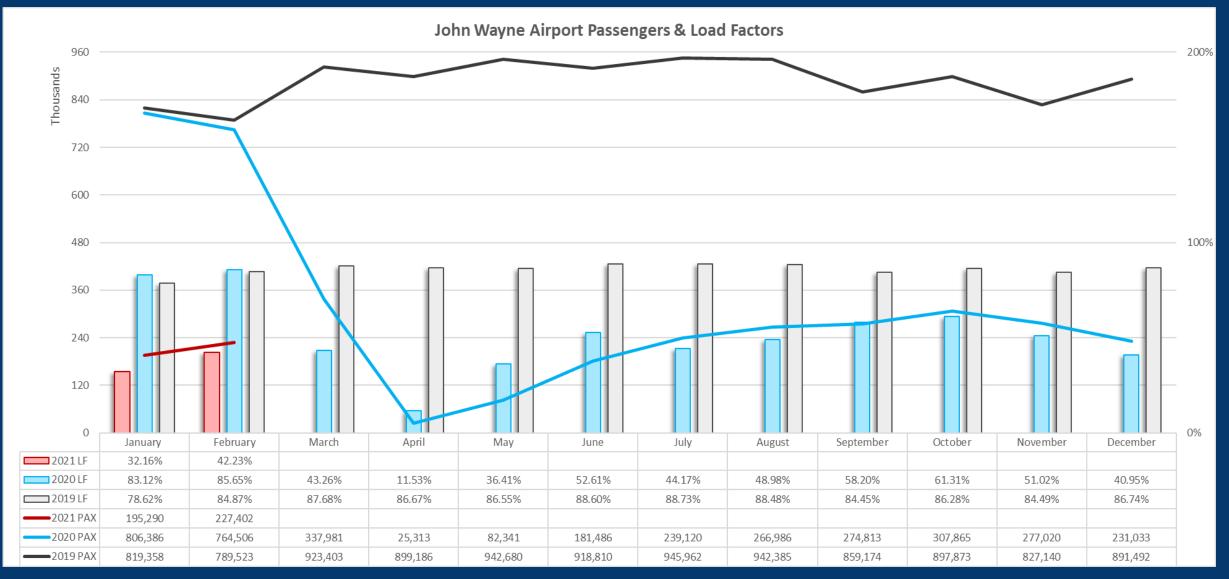
Source: John Wayne Airport Economic Impact Study, InterVISTAS Consulting, 2014

Nonstop Service



Historical Passenger Levels





JWA Passenger Demographics

- Trip Purpose: 93% of Passengers Origin & Destination (O&D)
 - 53% Pleasure/Leisure
 - 47% Business/Personal/Other
- Age:
 - Average age is 46 years
- Income:
 - Average household income is more than \$117,000
- Frequency:
 - Average 20% used the airport four or more times in the previous
 12 months

General Aviation Improvement Program

Project Development

- Planning process began 2016 following a year of community meetings & stakeholder input
- Project alternatives developed and EIR process began in 2017
- Draft EIR released for public review & comment in 2018

· 2019

Board of Supervisors approves DEIR and proposal for two full-service and one limited-service Fixed Base
 Operators, designates 35.6 acres for small GA aircraft, and allows for one international GA facility to operate between 5am – 12am.

2020

- Request for Proposals issued; Proposals reviewed and presented to Board
- Board selects ACI Jet and Clay Lacy for full-service FBOs and Jay's Aircraft Maintenance for limited-service
- Leases awarded by Board of Supervisors

2021

- New Operations started January 1, 2021
- Next Steps: NEPA Review by FAA. Permitting plans in development.

Settlement Agreement: Background

- Signators
 - County of Orange
 - City of Newport Beach
 - Airport Working Group (AWG)
 - Stop Polluting Our Newport (SPON)
- Original Agreement (1985 2005)
 - Limited average daily departures (ADDs)
 - Limited service to 8.4 million annual passengers (MAP)
 - Limited terminal size, loading bridges, parking spaces, etc.
- 2003 Amendment (2003 2015)
 - Increased the number of allowable ADDs
 - Increased MAP to 10.8
 - Increased permitted loading bridges (from 14 to 20)
 - Removed limitations on terminal size and parking spaces

Settlement Agreement: 2014 Amendment

- Term
 - Phase 1: January 1, 2016 through December 31, 2020
 - Phase 2: January 1, 2021 through December 31, 2025
 - Phase 3: January 1, 2026 through December 31, 2030
- Curfew
 - Commitment to existing curfew through December 31, 2035
- Average Daily Departures (ADDs)
 - Maximum of 85 Class AADDs for passenger service through December 31, 2020
 - Maximum of 95 Class AADDs for passenger service from January 1, 2021 through December 31, 2030
- Million Annual Passengers (MAP)
 - Phase 1: 10.8 MAP through December 31, 2020
 - Phase 2: 11.8 MAP from January 1, 2021 through December 31,2025
 - Phase 3:
 - 12.2 MAP from January 1, 2026 through December 31, 2030 IF 11.21 MAP is not served between January 1, 2021 and December 31, 2025
 - 12.5 MAP from January 1, 2026 through December 31, 2030 IF 11.21 MAP isserved between January 1, 2021 and December 31, 2025



Member Spotlight







Brooke Jones

Director

Yorba Linda Water District





Presented by:

Brooke Jones

Director, Yorba Linda Water District

3rd Vice President, ISDOC



Board of Directors



PresidentPhil Hawkins



Vice President

J. Wayne Miller



DirectorBrooke Jones



DirectorTrudi DesRoches



DirectorTom Lindsey





Booster Pump Stations Reservoirs

Groundwater Wells Pressure Zones

Pressure Reducing Stations



Connections & Pipes







25,383

369.5 26,000

268

Water Connections

Miles of **Water Pipes**

Sewer **Connections** (Approx.)

Miles of Sewer Pipes

MET **Connections**







\$37M

Annual
Operating
Budget



\$1.07B

Asset
Replacement
Value







Service Area Elevation
Servicing homes ranging from 250 to 1,275ft






Service Area Elevation
Servicing homes ranging from 250 to 1,275ft














Rendering





7 Backup Generators

Reliability





7 Backup Generators

Public Safety Power Shutoff





7 Backup Generators

Planned for Timber Ridge

















































Contact:

Brooke Jones

Director, Yorba Linda Water District

3rd Vice President, ISDOC

bjones@ylwd.com



Treasurer's Report





Bill Green

Director

South Coast Water District



ACWA Report







Saundra Jacobs
Director
Santa Margarita Water District

CSDA Report



California Special Districts Association

Districts Stronger Together



Arlene Schafer
Director
Costa Mesa Sanitary District



LAFCO Report





James Fisler
Director
Mesa Water District



OCCOG Report







Mike Schaefer
Director
Costa Mesa Sanitary District



Announcements/Closing Comments

Next ISDOC Executive Committee Meeting: Tuesday, May 4, 2021



Next ISDOC Quarterly Luncheon: Thursday, July 29, 2021